

Self-Propelled Articulating Booms Z^{*-}45/25 & Z^{*-}45/25J DC/Bi-Energy

Specifications

Models	Z-45/25 DC & Bi		Z-45/25J DC	& Bi
Measurements	US	Metric	US	Metric
Working height maximum*	51 ft 6 in	15.87 m	51 ft 9 in	15.94 m
Platform height maximum	45 ft 6 in	13.87 m	45 ft 9 in	13.94 m
Horizontal reach maximum	25 ft	7.62 m	25 ft 1 in	7.65 m
Up and over clearance maximum	23 ft 1 in	7.04 m	23 ft 1 in	7.04 m
A Platform length	2 ft 6 in	0.76 m	2 ft 6 in	0.76 m
A Platform width	6 ft	1.83 m	6 ft	1.83 m
A Height - stowed	6 ft 7 in	2.00 m	6 ft 7 in	2.00 m
🛕 Length - stowed	18 ft 3 in	5.56 m	22 ft 5 in	6.83 m
AWidth	5 ft 10.3 in	1.79 m	5 ft 10.3 in	1.79 m
▲ Wheelbase	6 ft 8 in	2.03 m	6 ft 8 in	2.03 m
🛕 Ground clearance - center	9.5 in	0.24 m	9.5 in	0.24 m

Productivity

Lift capacity	500 lbs	227 kg	500 lbs	227 kg	
Platform rotation	180°		160°		
Vertical jib rotation			135°		
Turntable rotation	355° non-cor	355° non-continuous		355° non-continuous	
Turntable tailswing	zero		zero		
Drive speed - stowed	3.0 mph	4.8 km/h	3.0 mph	4.8 km/h	
Drive speed - raised**	0.61 mph	1.0 km/h	0.61 mph	1.0 km/h	
Gradeability - stowed***	30%		30%		
Turning radius - inside	6 ft	1.83 m	6 ft	1.83 m	
Turning radius - outside	14 ft	4.27 m	14 ft	4.27 m	
Controls	24V DC propo	24V DC proportional		24V DC proportional	
Tires	9 x 14.5 in	9 x 14.5 in		9 x 14.5 in	

Power

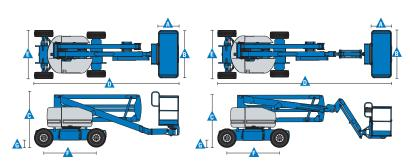
Power source - DC	48V DC (eig	48V DC (eight 6 V batteries, 350 Ah capacity)				
Power source - Bi-Energy	48V DC (eight 6 V batteries, 350 Ah capacity) with Tier IV Kubota 13.3 (9.9 kW) diesel driven alternator					
Auxiliary power unit	24V DC		24V DC			
Hydraulic tank capacity	8 gal	30.3 L	8 gal	30.3 L		
Fuel tank capacity- Bi-Energy	9 gal	34.1 L	9 gal	34.1 L		

Weight****

DC	15,350 lbs	6,963 kg	16,300	7,394 kg
Bi-Energy	15,850 lbs	7,190 kg	16,800	7,620 kg

Standards Compliance

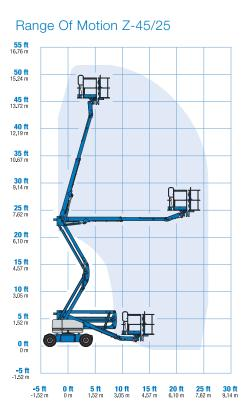
ANSI A92.5, CSA B354.4, EN 280, AS 1418.10



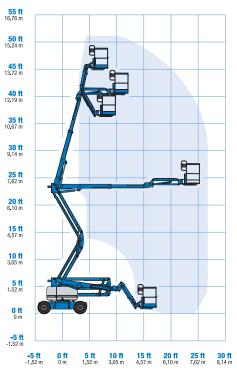
* The metric equivalent of working height adds 2 m to platform height. U.S. adds 6 ft to platform height. ** In lift mode (platform raised), the machine is designed to operate on firm, level surfaces only.

*** In lift mode (platform raised), the machine is designed to operate on firm, level surfaces only.
*** Gradeability applies to driving on slopes. See operator's manual for details regarding slope ratings.

***** Weight will vary depending on options and/or country standards.



Range Of Motion Z-45/25J



www.genielift.com



Self-Propelled Articulating Booms Z^{*-}45/25 & Z^{*-}45/25J DC/Bi-Energy

Features

Standard Features

Measurements

Z-45/25

- 51 ft 6 in (15.87 m) working height
- 25 ft (7.62 m) horizontal reach
- 23 ft 1 in (7.04 m) up and over clearance
- Up to 500 lbs (227 kg) lift capacity

Z-45/25**J**

- 51 ft 9 in (15.94 m) working height
- 25 ft 1 in (7.65 m) horizontal reach
- 22 ft 1 in (6.73 m) up and over clearance
- Up to 500 lbs (227 kg) lift capacity

Productivity

- · Self-leveling platform
- Hydraulic platform rotation
- Fully proportional controls
- Thumb rocker steer
- Drive enable
- AC power to platform
- Horn
- Hour meter
- Tilt alarm
- 355° non-continuous turntable rotation
- Zero tailswing

Power

- 48V deep cycle battery pack
- 24V DC auxiliary power
- On board alternator powered by Tier IV Kubota 13.3 hp (9.9 kW) engine (Bi-energy model only)
- Battery charge indicator-BCI (Bi-energy model only)
- Universal 30A battery smart charger

Easily Configured To Meet Your Needs

Platform Options

- Steel 6 ft (1.83 m) (standard)
- Steel 6 ft (1.83 m) tri-entry

Jib Options

- Non-jib
- Articulating 5 ft (1.52 m) jib boom

Power

• 48V DC (eight 6V 350 Ah batteries)

Drive

• 2WD

Tire Options

- Industrial foam-filled (standard)
- Industrial non-marking foam-filled

Options & Accessories

Productivity

- · Platform swing gate
- Half-mesh platform inserts with swing gate
- Platform top auxiliary rail
- Air line to platform
- Fire resistant hydraulic oil
- Biodegradable hydraulic oil
- Aircraft protection package*
- Tool tray
- Fluorescent tube caddy
- Pipe cradle (pair)
- Alarm package
- Panel cradle package**
- Work light package
- Lockable platform control box cover
- Tow package

Power

- AGM batteries
- EE UL583 Fire Protection rating (DC only)
- Battery charge indicator-BCI (DC only)
- Low voltage interrupt with BCI
- Cold Weather Package (Bi-Energy only)
- 800 watt inverter (DC only)
- Diesel catalytic muffler (Bi-Energy only)

* Reduces platform capacity to 440 lbs (only available on Jib models)

** Requires tri-entry platform

Distributed By:

Genie United States

18340 NE 76th Street P.O. Box 97030 Redmond, Washington 98073-9730 Telephone +1 (425) 881-1800 Toll Free in USA/Canada +1 (800)-536-1800 Fax +1 (425) 883-3475

Genie Europe

The Maltings Wharf Road Grantham NG31 6BH UK Telephone +44 (0)1476 584333 Fax +44 (0)1476 584334 Email: AWP-InfoEurope@terex.com

Effective Date: January, 2013. Product specifications and prices are subject to change without notice or obligation. The photographs and/or drawings in this document are for illustrative purposes only. Refer to the appropriate Operator's Manual for instructions on the proper use of this equipment. Failure to follow the appropriate Operator's Manual when using our equipment or to otherwise act irresponsibly may result in serious injury or death. The only warranty applicable to our equipment is the standard written warranty applicable to the particular product and sale and we make no other warranty. express or implied. Products and services listed may be trademarks, service marks or trade names of Terex Corporation and/or their subsidiaries in the USA and many other countries. Genie is a registered trademark of Terex South Dakota, Inc. © 2013 Terex Corporation.

